LIVERPOOL HOPE UNIVERSITY Facts & Figures 2016-17





www.hope.ac.uk

FACTS & FIGURES 2016-17



£5.9m Other Operating Income

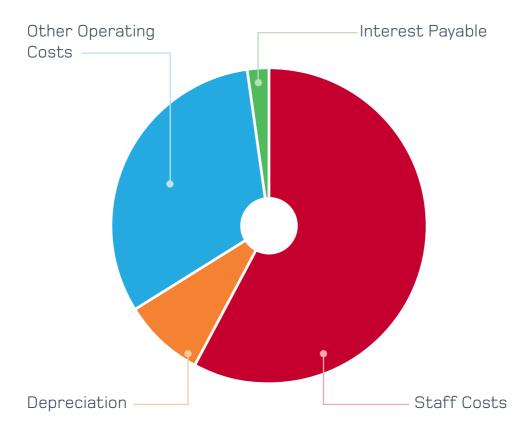
£0.4m ||

Investment Income & Donations

WHAT DOES THE UNIVERSITY SPEND MONEY ON?

Expenditure can be categorised into 4 main areas:

Staff Costs	28,021,907
Depreciation	3,751,675
Other Operating Costs	14,506,367
Interest Payable	1,425,882
Total Expenditure	47,705,831



KEY FACTS ABOUT STAFF COSTS

- £28 million was spent on staff costs
- 60% of the staff costs relate to academic staff to support SSR (Student Staff Ratio) of 1:15.4
- Over 75% of academic staff are qualified to doctoral level Liverpool Hope University is in the top 10 of all UK Universities for percentage of academic staff with doctorates.
- The University does not outsource any services (all services are provided in-house)

STAFF BREAKDOWN

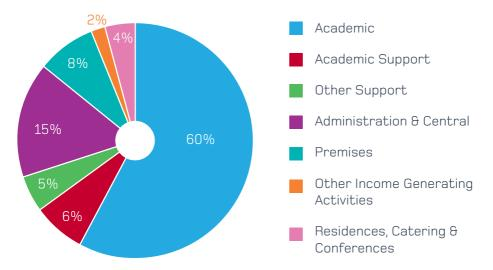
Total Staff 652 Full Time Equivalents

306 Academic Staff

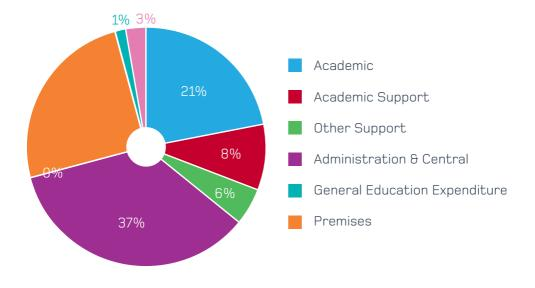
251 Administrative & Technical Staff

95 Manual & Ancillary Staff

STAFF COSTS



OTHER OPERATING EXPENDITURE

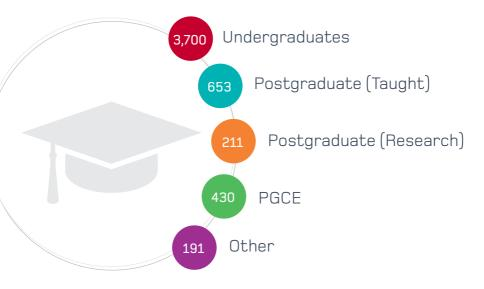


National Scholarship Fund £114k 822 Students have benefitted from Scholarship Funds

£1.3m included in Administrative & Central Costs was for Bursaries & Scholarships

EXPENDITURE SUPPORTS 5,185 STUDENTS

Year on year the the University has seen an increase in students' entry points which is averaging over 300.



INVESTMENT

Over the last 10 years, there has been significant investment in buildings and equipment of over £76 million without borrowing. Recent investment includes over £14 million for the construction of a Science Avenue, consisting of laboratory and teaching space and sports facilities.





Liverpool Hope University

Hope Park, Liverpool, L16 9JD T: 0151 291 3000 www.hope.ac.uk